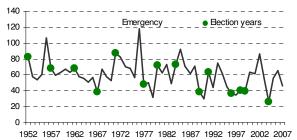


Vital Stats

Legislative activity in Parliament

Parliament passes about 60 Bills every year. It devotes 20 - 25% of its time on legislative business. The time spent on debating each Bill varies widely. In 2007, 30 - 40 % of Bills were passed without significant debate. About one in every four Lok Sabha MPs and one in every two Rajya Sabha MPs participated in some legislative debate in 2007.

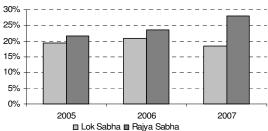
Number of Bills passed by Parliament



Since 1952, Parliament has passed an average of 60 Bills every year.

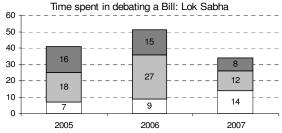
- In recent years, legislative activity has dipped during election years, as Parliament functions for fewer days.
- Between 2000 and 2006 (except the election year of 2004), on average, 65 Bills were passed every year.
- Parliament passed 46 Bills in 2007 as compared to 65 in 2006.

Percentage of total time spent on legislative debate



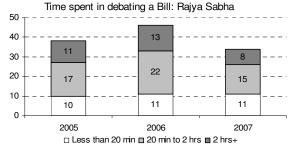
Enance and Appropriation Bills are not included

- Lok Sabha is scheduled to work for 6 hours and Rajya Sabha is scheduled to work for 5 hours in a day.
- In the last three years, Lok Sabha spent approximately 20% of its total time each year debating legislation other than financial business.
- During the same period Rajya Sabha spent an average of 25% of its total time debating legislation other than financial business.



□ Less than 20 min □ 20 min to 2 hrs ■ 2 hrs+Finance and Appropriation Bills are not included

- In 2007, Lok Sabha passed 41% of Bills (not including Financial Bills) with little or no discussion.
- In the last three years, the percentage of Bills passed with almost no discussion increased from 17% to 41%.
- During the same period the number of Bills on which substantial debate (2 hrs +) took place reduced from 39% in 2005 to 24% in 2007.



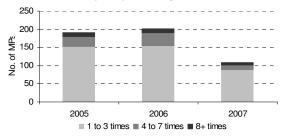
Finance and Appropriation Bills are not included

- In 2007, Rajya Sabha passed 32% of Bills (not including Financial Bills) with little or no discussion.
- The percentage of Bills passed with almost no discussion in Rajya Sabha increased from 26% in 2005 to 32% in 2007.
- During the same period the number of Bills on which substantial debate (2 hrs +) took place reduced from 29% in 2005 to 24% in 2007.

Chakshu Roy February 26, 2008 chakshu@prsindia.org

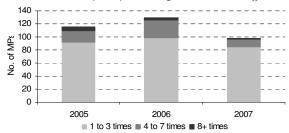
Parliament in 2007 PRS Legislative Research

No. of times an MP participated in legislative debate: Lok Sabha



Finance and Appropriation Bills are not included

No. of times an MP participated in legislative debate: Rajya Sabha



Finance and Appropriation Bills are not included

- Out of 485 (non minister) Lok Sabha MPs 107 spoke on some legislative debate in 2007.
- Of these, 89 MPs spoke 3 times or less, 12 MPs spoke between 4 and 7 times, and 6 MPs spoke 8 times or more in 2007.
- Out of 225 (non minister) Rajya Sabha MPs 98 spoke on some legislative debate in 2007.
- Of these, 85 MPs spoke 3 times or less, 11 MPs spoke between 4 and 7 times, and 2 MPs spoke 8 times or more in 2007.

Notes:

- 1. The data for the above graphs has been obtained from http://mpa.nic.in/statbook07.pdf and the Resume of Work of Lok Sabha and Rajya Sabha available at http://parliamentofindia.nic.in/.
- The participation of MPs in legislative debates has been computed by PRS on the basis of the daily Bulletin I, published by Lok Sabha and Rajya Sabha at http://parliamentofindia.nic.in/.

DISCLAIMER: This document is being furnished to you for your information. You may choose to reproduce or redistribute this report for non-commercial purposes in part or in full to any other person with due acknowledgement of PRS Legislative Research ("PRS"). The opinions expressed herein are entirely those of the author(s). PRS makes every effort to use reliable and comprehensive information, but PRS does not represent that the contents of the report are accurate or complete. PRS is an independent, not-for-profit group. This document has been prepared without regard to the objectives or opinions of those who may receive it.

February 26, 2008 - 2 -